

	SCALES SHOWN		REVISIONS							
,	ARE FOR 11" X 17"	BY	DATE	NO.	BY	DATE	NO.	BY	DATE	NO.
١.	PRINTS ONLY									
ĺ	CADD FILE NAME:									
ĺ	411-2_1011.dgn									
	DRAWING DATE:									
	AUGUST, 2011									

IDAHO TRANSPORTATION DEPARTMENT

BOISE IDAHO

ORIGINAL SIGNED BY: LOREN THOMAS HIGHWAYS PROGRAM OVERSIGHT ENGINEER

ORIGINAL SIGNED BY: TOM COLE CHIEF ENGINEER

# STANDARD DRAWING

URBAN CONCRETE PAVEMENT MANHOLE COLLARS

REQUIRES SHT. 2 OF 2 & STD. DWG. 605-13 | SHEET 1 OF 2

English STANDARD DRAWING NO 411-2

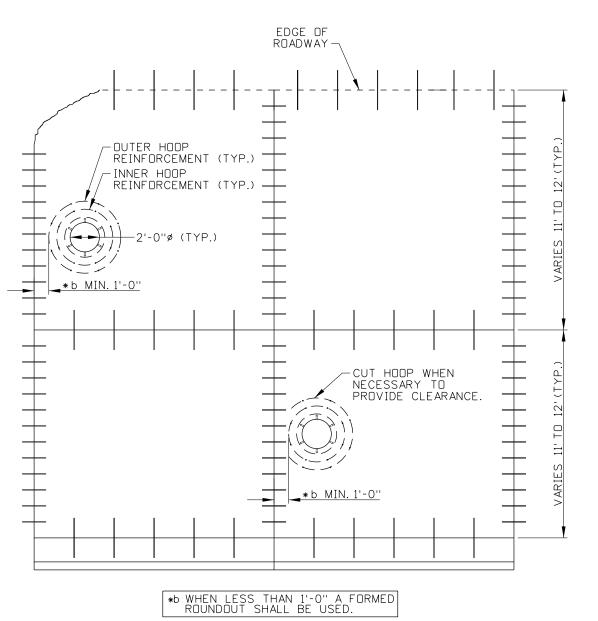
ORIGINAL STORED

Headquarters 3311 West State Boise, Idaho

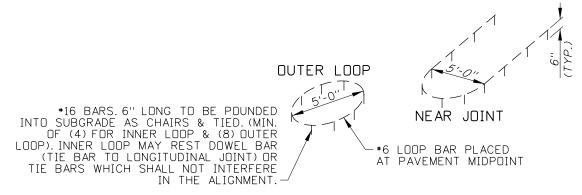
&**6390**k ATE OF POP YAEL J

SSIONAL ENG

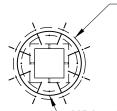
GISTERED



CAST IN PLACE DETAIL



#### METAL REINFORCEMENT TIEING DETAIL OPTION

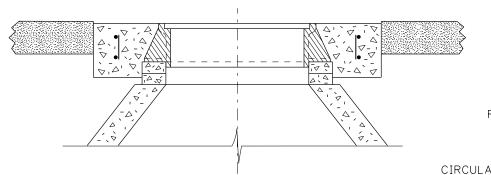


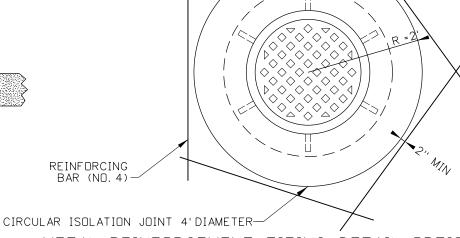
-ALL DIMENSIONS SAME FOR THE MAJORITY OF CIRCULAR FRAME & GRATERS. FOR LARGER STRUCTURES INCREASE HOOP BAR & CIRCULAR FOR DIAMETER BY 12" EACH AND ADD TWO ADDITIONAL EQUALLY SPACED BARS.

-CIRCULAR FORM

### APPLICATION FOR SQUARE FRAME W/GRATE & MANHOLE

FOR DETAILS INSIDE OF CIRCULAR ISOLATION JOINT SEE STD. DWG. 605-13





-8" MIN. TYP.

METAL REINFORCEMENT TIEING DETAIL OPTION

### MANHOLE FRAME FOR VISUAL REFERENCE ONLY

(SEE STANDARD DRAWING 605-13 FOR REINFORCEMENT DETAILS

REVISIONS									SCALES SHOWN
NO.	DATE	BY	NO.	DATE	BY	NO.	DATE	BY	ARE FOR 11" X 17"
									PRINTS ONLY
									CADD FILE NAME:
									411-2_1011.dgn
									DRAWING DATE:
									AUGUST, 2011

IDAHO
TRANSPORTATION
DEPARTMENT

BOISE IDAHO

ORIGINAL SIGNED BY: LOREN THOMAS
HIGHWAYS PROGRAM OVERSIGHT ENGINEER

ORIGINAL SIGNED BY: TOM COLE

CHIEF ENGINEER

## STANDARD DRAWING

## URBAN CONCRETE PAVEMENT MANHOLE COLLARS

REQUIRES SHT. 1 OF 2 & STD. DWG. 605-13 SHEET 2 OF 2

ORIGINAL STORED AT: ITD, Headquarters 3311 West State Boise, Idaho

English
STANDARD DRAWING ND.
411-2



OUTSIDE MANHOLE WALL