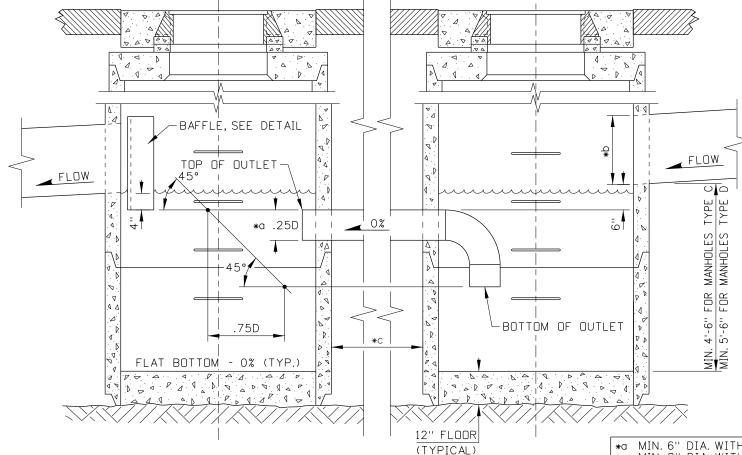


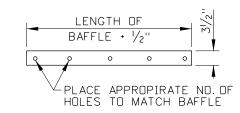
TOP ELEVATION - SECTION B-B



BOTTOM ELEVATION - SECTION A-A

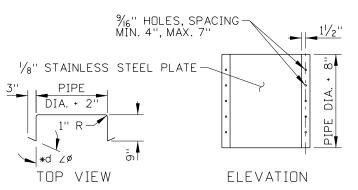
SEDIMENT & OIL TRAP

- *a MIN. 6" DIA. WITH MANHOLE TYPE C MIN. 8" DIA. WITH MANHOLE TYPE D
- *b MAX. 24" DIA. PIPE WITH MANHOLE TYPE C MAX. 36" DIA. PIPE WITH MANHOLE TYPE D
- *c SEE NOTE NO. 4
- *d SEE BAFFLE LIP ANGLE TABLE cos Ø = ((OUTLET PIPE DIA.) + 5")/MANHOLE DIA
- *e BAFFLE REQUIRES TWO GASKETS



*e (2) REQUIRED (SEE NOTE NO. 5)

GASKET DETAIL



BAFFLE DETAIL

BAFFLE LIP ANGLE TABLE										
PIPE	BEND ANGLE (Ø)									
SIZE	MANHOLE C (48")	MANHOLE D (48")								
12''	±70°	±75°								
15''	±65°	±70°								
18''	±60°	±65°								
24"	±55°	±60°								
30''	±45°	±55°								
36''	±30°	±45°								

NOTES

- I. CARE SHALL BE TAKEN TO AVOID PLACING THE MANHOLE OPENINGS IN WHEEL PATHS.
- 2. SEDIMENT AND OIL TRAPS MAY BE EITHER PRECAST OR CAST-IN-PLACE. PRECAST TRAPS SHALL MEET THE REQUIREMENTS OF ASTM C 478. PRIOR APPROVAL OF THE SHOP DRAWING WILL BE REQUIRED ON PRECAST UNITS.
- 3. CAST-IN-PLACE SEDIMENT & OIL TRAPS SHALL CONFORM WITH SECTION 609 MINOR STRUCTURES OF THE CURRENT STANDARD SPECIFICATIONS. ALL REINFORCEMENT SHALL HAVE A MINIMUM CONCRETE COVER OF 2" AND/OR 3" IF CAST AGAINST EARTH.
- 4. MAXIMUM SPACING BETWEEN MANHOLES SHALL BE 20'FOR TYPE C MANHOLES AND 30'FOR TYPE D MANHOLES.
- 5. THE BAFFLE SHALL BE INSTALLED SO THAT THE EDGES ARE WATER-TIGHT TO THE STRUCTURE. THE GASKET SHALL BE MADE OF A WATER AND DIL RESISTANT MATERIAL.
- 3. STANDARD DRAWING 605-12 SHALL ACCOMPANY THIS DRAWING. REFER TO STANDARD DRAWING 605-13 FOR MANHOLE COVERS.
- 7. NOT TO SCALE.

ORIGINAL STORED AT: ITD, Headquarters 3311 West State Boise, Idaho



IDAHO

STANDARD DRAWING

ORIGINAL SIGNED BY: MONTE FIALA

SEDIMENT AND OH

ORIGINAL SIGNED BY: JIMMY ROSS
CHIEF ENGINEER

CHIEF OF HIGHWAY OPERATIONS

SEDIMENT AND OIL TRAP MANHOLE (IN STREET)

REQUIRES STD. DWG. 605-12 & REFER TO STD. DWG. 605-13

English
STANDARD DRAWING NO
605-32

SHEET 1 OF

REVISIONS								SCALES SHOWN	
10.	DATE	BY	NO.	DATE	BY	NO.	DATE	BY	ARE FOR 11" X 17"
									PRINTS ONLY
									CADD EILE NAME.
									CADD FILE NAME: 605-32_1295.dgn
									DRAWING DATE:
									DECEMBER, 1995

TRANSPORTATION DEPARTMENT

BOISE IDAHO